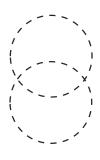



R

CATALOGUE

<section-header>







Where the essence of luxury intertwines seamlessly with the demands of the medical profession.

Our scrubs redefine comfort, style, and sophistication, setting a new standard.









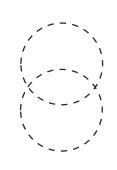


Seamless Stitching: Each stitch is meticulously placed to ensure durability and refinement.

Luxurious Fabrics: Experience unparalleled comfort with our premium fabric selection, crafted to withstand the rigors of your daily practice.

Tailored Fit: Our scrubs are expertly cut to flatter your form while allowing for effortless movement and comfort.

Thoughtful Design: Thoughtfully designed pockets and details provide practicality without compromising on style.












INTRODUCING EASYFIT

FOR TURBAN WEARERS





THE MODEL IS WEARING SIZE L

SNAP BUTTONS FOR QUICK, EFFORTLESS DRESSING

Various sizes and colours Butter Fit



THE MODEL IS WEARING SIZE L

SELF FASTENERS FOR SWIFT AND SECURE FITTING

Various sizes and colours Available in -Basic Luxury Butter Fit



The Color Thesaurus*

Colors depicted in this image may not fully represent the entire range of options available. Actual colors may vary.



LIVE IN COLOR

Butter Bliss

Basic Luxury









www.doctog.com

Pastel Perfect

From vibrant hues to soft pastels, our color palette has it all!

	PALE BLUSH
PLUM MAUVE	DARK MAUVE
SAGE GREEN	GREY OWL
BABY BLUE	STEEL BLUE
OAT	CLAY







Deep Tones

From vibrant hues to soft pastels, our color palette has it all!

OLIVE GREEN	FOREST GREEN
ARMY GREEN	SEA STAR
CHARCOAL BLUE	BROWN GREEN
SPANISH GREY	ROYAL BLUE
TEAL	BLUEJAY
MIDNIGHT BLUE	MARBLE BLUE
BLUE VEIN	CARAMEL
COCOA	DARK JAM
DARK CHOCOLATE	IMMORTAL BLACK







www.doctog.com

Scrubbing in Style





BOLD AND BLUETIFUL



ROYAL BLUE Various sizes and Embroidery Options



BLUE VEIN Various sizes and Embroidery Options



MIDNIGHT BLUE Various sizes and Embroidery Options



BABY BLUE Various sizes and Embroidery Options



CHARCOAL BLUE Various sizes and Embroidery Options



OTHER SHADES OF BLUE COMING SOON





SHOP THIS LOOK OUR SCRUBS ARE AUTOCLAVE PROOF

PRODUCT COLOR - ROYAL BLUE

CLASSIC V-NECK Also available in Round Neck, Boat Neck, Chinese Collar Styles

PRODUCT TYPE - BASIC LUXURY

THE MODEL IS WEARING SIZE L

Comfortable Fit Gentle on Skin Anti-microbial 100% Autoclave Proof CUSTOMISABLE EMBROIDERY

LOGO/NAME EMBROIDERY IN DIFFERENT COLORS

GREENIVERSE



SAGE GREEN Various sizes and Embroidery Options



BROWN GREEN Various sizes and Embroidery Options



TEAL Various sizes and Embroidery Options



ARMY GREEN Various sizes and Embroidery Options



OLIVE GREEN Various sizes and Embroidery Options



FOREST GREEN Various sizes and Embroidery Options





SHOP THIS LOOK OUR SCRUBS ARE AUTOCLAVE PROOF



DOWN-TO-EARTH



OAT Various sizes and Embroidery Options



CARAMEL Various sizes and Embroidery Options



DARK CHOCOLATE Various sizes and Embroidery Options



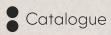
BROWN GREEN Various sizes and Embroidery Options



SPANISH GREY Various sizes and Embroidery Options







PASTEL IS ALWAYS A GOOD IDEA









Pastel Power Dressing Healers in shades of Happiness



Experience the essence of elegance with our scrubs featuring enchanting pastel color combinations designed to evoke a sense of serenity and sophistication.





THINK PINK



PLUM MAUVE Various sizes and Embroidery Options



PALE BLUSH Various sizes and Embroidery Options



PASTEL PINK Various sizes and Embroidery Options



DARK JAM Various sizes and Embroidery Options



DARK MAUVE Various sizes and Embroidery Options



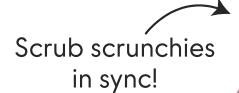


Catalogue

ww.doctog.com

Accessorise Your Workwear

Match your scrub top with our stylish scrunchies, designed for both fashion and function. Made from durable fabric, they provide a secure, snag-free hold, perfect for busy healthcare professionals. Available in all colors to perfectly complement your scrubs, these scrunchies add a personal touch to your workwear.



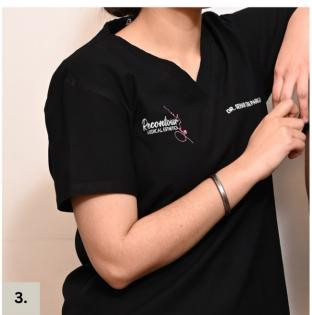




BEST SELLERS









THE MODEL IS WEARING SIZE L

DARK JAM Various sizes and Embroidery Options

2. THE MODEL IS WEARING SIZE L

SAGE GREEN Various sizes and Embroidery Options 3. THE MODEL IS WEARING SIZE S IMMORTAL BLACK Various sizes and Embroidery Options



FOREST GREEN Various sizes and Embroidery Options







At Doctog, we've got bottoms for every vibe and preference! Whether you're feeling the sleek joggers, the trendy tapered fit, the classic straight leg, or the chic bootcut, the choice is yours. Pick your favorite and rock your scrubs with confidence!





Neck style For Men and Women



Classic V-Neck



Classic Collar



Noble Neck



Mandarin Collar





Bottom style For Men and Women



Jogger Fit



Tapered Fit



Tailored Fit



Straight Fit



Boot Fit



Cargo Fit





Catalogue

www.doctog.com

Men's Top Fit Guide

						. 6
3XL	54R-56R	64-66	126-130	49½-51¼	116.5-121	45¾-47½
ТХХ	50R-52R	60-62	118-122	46½-48	107.5-112	421⁄4-44
XL	46R-48R	56-58	110-114	42-44	98.5-103	38¾-40½
Ч	42R-44R	52-54	102-106	40-42	90-94	351⁄2-37
Σ	38R-40R	48-50	94-98	38-40	82-86	321/4-333/4
S	34R-36R	44-46	86-90	36-38	74-78	291⁄4-30³⁄4
SX	30R-32R	40-42	78-86	34-36	66-74	26-291⁄4
SXX	28	38	74-78	32-34	62-66	24½-26
	Я	EUR	Chest cm	Chest inch	Waist cm	Waistinch

DOCTOG TRES CHICI

Bottom Fit Guide **Nen**'s

ЗХL	48R-50R	64-66	116.5-121	45¾-47½
XXL	44R-46R	60-62	107.5-112	421⁄4-44
XL	40R-42R	56-58	98.5-103	38¾-40½
Ч	36R-38R	52-54	90-94	35½-37
Σ	33R-34R	48-50	82-86	321⁄4-333⁄4
S	30R-32R	44-46	74-78	291⁄4-303⁄4
XS	26R-28R	40-42	66-74	26-291⁄4
SXX	24	38	62-66	24½-26
	Хn	EUR	Waist cm	Waist inch





Catalogue

www.doctog.com

Vomen's Top Fit Guide

			10	_	5.5	1/4
4XL	32-34	60-62	143-155	561⁄4-61	131.5-145.5	513⁄4-57⁄/4
3XL	28-30	56-58	131-143	51½-56¼	117.5-131.5	46¼-51¾
XXL	24-26	52-54	119-131	463⁄4-51/2	105-117.5	41¼-46¼
XL	20-22	48-50	107-119	42-44	93-105	36½-41¼
Ч	16-18	44-46	98-107	40-42	82.5-93	32½-36½
Σ	12-14	40-42	90-98	38-40	74-82.5	29-321⁄2
S	8-10	36-38	82-90	36-38	66-74	26-29
XS	6	34	78-82	34-36	62-66	24½-26
XXS	4	32	74-78	32-34	58-62	22³⁄4-241⁄2
	Х'n	EUR	Chest cm	Chest inch	Waist cm	Waistinch

Women's Bottom Fit Guide

4XL	32-34	60-62	131.5-145.5	513/4-57//4
3XL	28-30	56-58	117.5-131.5	461⁄4-513⁄4
XXL	24-26	52-54	105-117.5	411⁄4-461⁄4
XL	20-22	48-50	93-105	361/2-411/4
L	16-18	44-46	82.5-93	321⁄2-361⁄2
Σ	12-14	40-42	74-82.5	29-321⁄2
S	8-10	36-38	66-74	26-29
XS	Ŷ	34	62-66	24½-26
SXX	4	32	58-62	22³⁄₄-24½
	N	EUR	Waist cm	Waistinch





Equip your healthcare team in style! Benefit from special discounts on bulk orders. Let's ensure your staff looks and feels their best.

REACH OUT FOR A PERSONALIZED CONSULTATION AND EXCLUSIVE DEALS

Catalogue



TRÈS CHIC I







